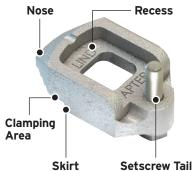
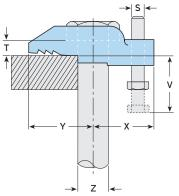
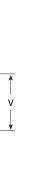
Type D2

This clamp has an adjustable Setscrew Tail that can be adapted to fit a range of flange thicknesses.









- Recessed top holds the bolt head captive while the nut is tightened. Type W washer (page 22) can be used to fill the recess.
- The skirt prevents the clamp from rotating during installation.
- Packings are available to increase the clamping range, see page 22.
- Location plate / end plate details can be found on page 23.

Material: Malleable iron, zinc plated or hot dip galvanised.



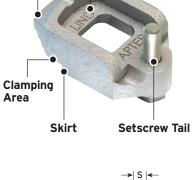
		Safe Working L	oads (FOS 5:1)		Dimensions						
Product Code	Bolt 8.8 Z	Tensile / 1 Bolt	Slip / 2 Bolts	•		Clamping Range V 1) V 2)		Х	S	Т	Width
		kN	kN	Nm	mm	mm	mm	mm		mm	mm
D210	M10	1.5	-	20	5 - 10	10 - 20	20	20	М6	5	26
D212	M12	5.8	0.9	69	5 - 10	10 - 22	26	25	М6	6	29
D216	M16	8.5	1.7	147	6.5 - 13	13 - 20	30	30	М8	8	35
D220	M20	14.7	3.0	285	8.5 - 17	17 - 24	36	35	M10	10	42

¹⁾ Setscrew (S) inserted from above.

For Characteristic Resistances when designing a connection to Eurocode 3, refer to DoP No.007 on Lindapter's website or request the DoP Brochure >>







Setscrew (S) inserted from below.
Torque figures based on bolts / setscrews in an unlubricated condition. For further information on lubricated fasteners see page 72.